

PT INDOCEMENT TUNGGAL PRAKARSA Tbk. Q1 2020 Financial Results



Continuous Improvement : Leaner and Greener







Current Domestic Market Condition

C SEMEN

Financial Update Q1 2020



Investment Strategy





FACT SHEET



INDONESIA AT GLANCE

Strong Footprint in West Java as Key Advantage for Indocement



Indonesia GD

Cement Industry

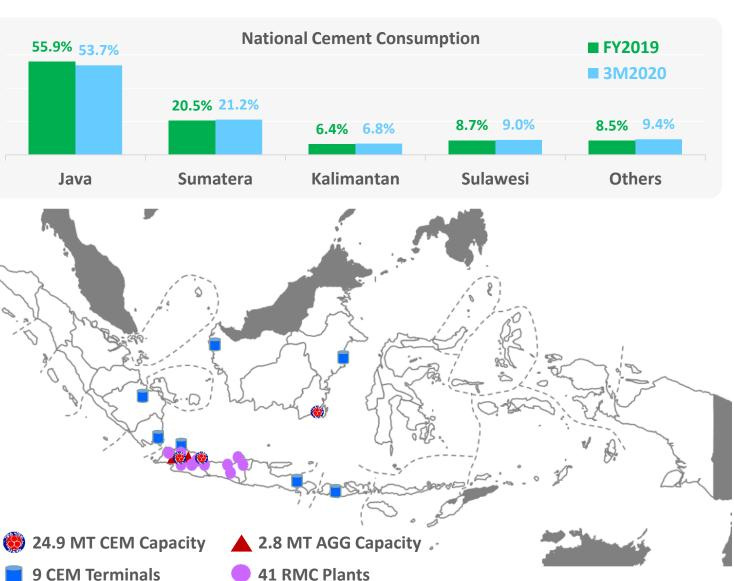
Capital City Population Density GDP (2019E) GDP Per Capita IDR/USD Rate

No. of Companies Cement Capacity ITP Cement Capacity Domestic Consumption Bag - Bulk Ratio Cement Consumption Main Players

- : **Jakarta** : ~ **261.1 Million** : 138/km2 (357/sq mi) : USD 1,100 Trillion : **USD 4,120**
 - : ~13,500-14,500

:16 :**~115 MTY** :24.9 MTY

- : **~70MT** (2019A)
- : **~77-23** : ~262 kg/capita
- Semen Indonesia, Indocement, Conch, Bosowa, Cemindo





PRODUCTS TIGA RODA FAMILY



Portland Composite Cement (PCC). Designed for general constructions such as houses, high-rise buildings, bridges, concrete roads, pre-cast and pre-stressed concrete. PCC has equivalent strength with Portland Cement Type I.

Portland Cement (PC). Indocement produces Portland Cement (PC) Type I, II, and V. PC Type I is high-quality cement suitable for a wide variety of applications, such as construction of high-rise buildings, bridges, and roads. PC Type II has a good durability against moderate sulfate content. PC Type V has a good durability against high sulfate content.



Oil Well Cement (OWC). A special type of cement for oil and natural gas drilling both onshore and offshore. OWC is mixed into slurry and then injected between the drilling pipe and oil well casing where it is able to set and harden thus bonding the pipe to the casing. OWC production meets the quality standards production of API (American Petroleum Institute).

White Cement. Used for architecture work, exterior and interior building decorations, including for general construction process. Indocement is the only clinker and white cement producer in Indonesia.



TR30 White Mortar. Used for skin-coating and tile grouting. The composition of TR30 White Mortar consists of "Tiga Roda" White Cement, lime (calcium carbonate) and other special additive materials. Using TR30 White Mortar produces a smoother surface with reduced cracking and surface peeling due to its plasticity and high adhesive properties. It is quick and easy to work with and is sparing in the use of materials. It can be used on concrete surfaces by adding a bonding agent.

Portland Pozzolan Cement (PPC). Made for general construction to meet the community needs for cement with guaranteed quality at an affordable price. Produced with Indocement standard technologies, equipment, and materials, therefore, it has consistent quality.



Slide 4 - 3 July 2020

Public Expose - Indocement

Duracem. Blended cement type by using slag (waste products from combustion in the steel industry) as an additive material, therefore, it is very environmentally friendly, and has the technical advantages such as low hydration heat, sulfate resistant, high durability, and has a longer compressive growth period, suitable for mass concrete projects, dam, jetty, and power plants. Duracem cement is distributed in bulk.

Ready-Mix Concrete. Produced by mixing PC with appropriate additives (sand and gravel) and water and is then delivered to the customer site by cement truck for pouring.



Aggregates. Used in RMC production process. New developed aggregates (andesite or crushed stone) in Bogor and Purwakarta Regencies, West Java, with reserves of 80 million tons of andesite, through the Company's subsidiaries strengthen Indocement's position in building materials supply.







ME





Current Domestic Market Condition

Financial Update Q1 2020



Investment Strategy









Public Expose - Indocement

Kupang, STAR: Semen Bima, GRB: Grobogan, SEM: Semeru.

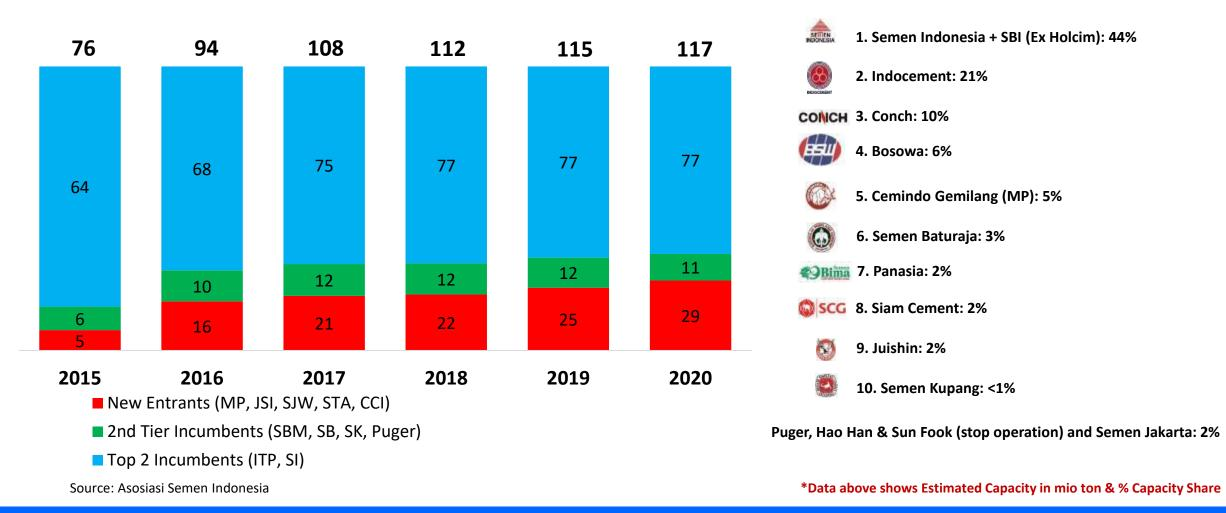
MARKET



INDONESIA CEMENT CAPACITY SHARE

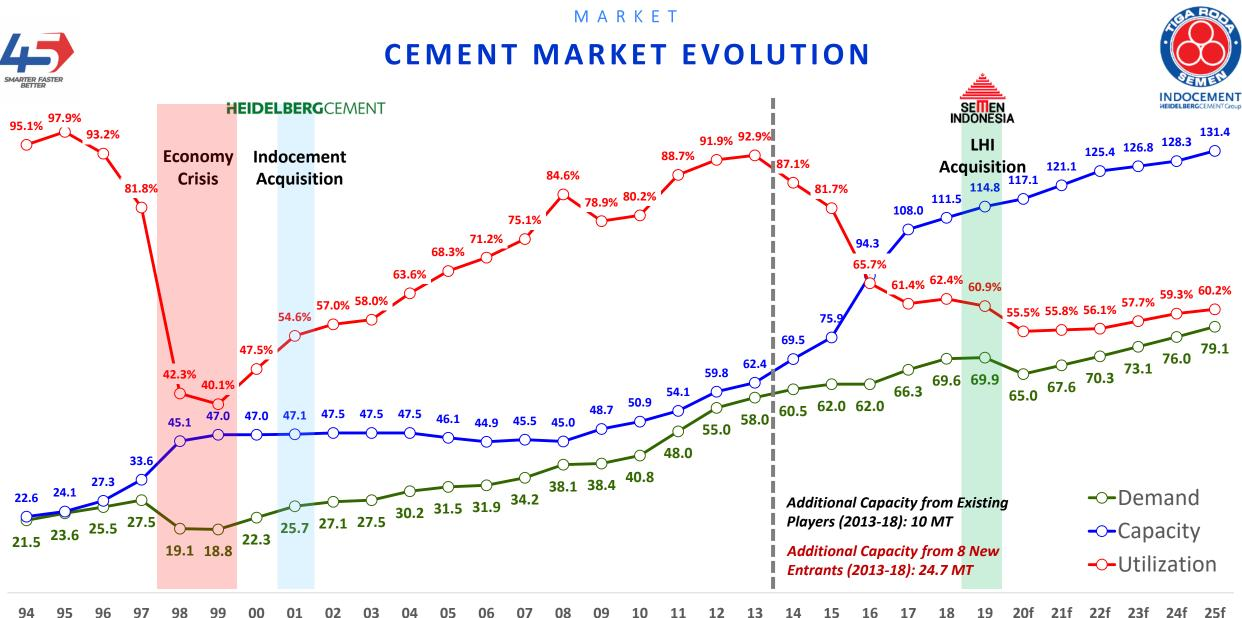
Capacity in Million Tons per Annum





Capacity to grow by 1.7% in 2020 (estimated)

Slide 7 - 3 July 2020 Public Expose - Indocement



07	08	09	10	11	12	13	14	12	10	1/	10	19	201	211	221	231	241	201
	(CAGR		'07A	-10A		'10A-1 3	3A	'13	A-16A		'16A -	19A	'1	9A-22F	:	'22F-	25F
	De	emand		6.	1%		12.5%	6	2	.2%		4.1	%		0.2%		4.0	%
	Capacity		6.	5%		5.7%	í	1	3.0%		6.8	%		3.0%		1.6	%	

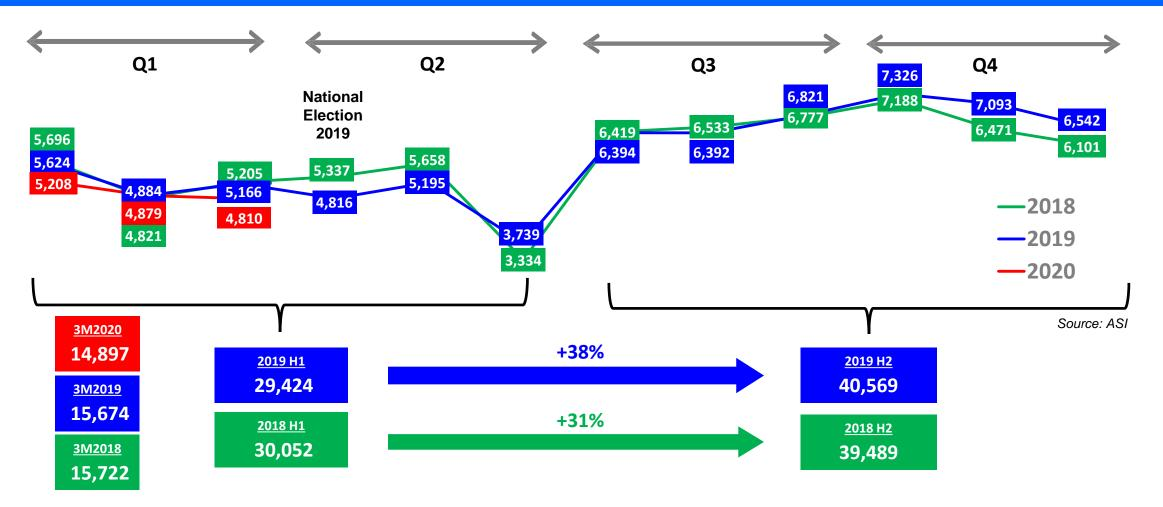
MARKET



INDONESIA MONTHLY SALES VOLUME





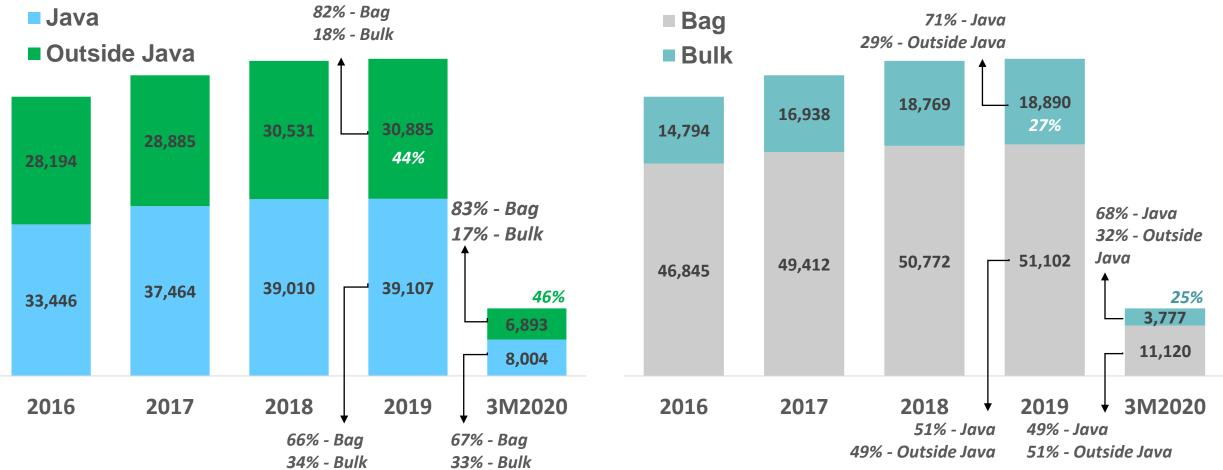


Slide 9 - 3 July 2020 Public Expose - Indocement MARKET



(OUTSIDE) JAVA and BAG/BULK MARKET





• Outside Java market is 46% for 3M2020 vs. 44% of YTD 2019 driven mostly by growth in East region: Papua & Sulawesi.

• Turnaround for last year strong growth of Bulk market resulting Bulk market composition of 27% to 25% by 3M2020. Bulk market in Java region for the first quarter suffers from heavy rainfalls during first 2 months of 2020 then followed by impact of Covid19.

Slide 10 - 3 July 2020 Public Expose - Indocement







Indocement Fact Sheet & Indocement Today

Current Domestic Market Condition



Financial Update Q1 2020



Investment Strategy









Ο

Ο

0

Ο

Ο

Ο

FINANCE **FINANCIAL HIGHLIGHT**



Q1 2019 Q1 2020 **Operational Result Financial Attributes Sign Positive Signals** Decrease -12.0% Decrease -9.9% Net Revenues % decreased less than sales volume (-9.9% vs. -12.0%) due 4,538 to higher average price in Q1 2020 3,732.8 3,994 3,362.8 Cost of Revenues decreased by -10.5% due to lower volume and continuous savings in Fuel & Power Sales Volume (k ton) **Revenue (IDR bio)** Gross Profit improved by 50bps from 31.2% to 31.7% **Financial (IDR bio) EBITDA improved by 50bps** from 18.9% to 21.4% Increase +2.3% Increase +0.9% **Improvement in Operating Income by 90bps** from 10.6% to 11.5% 721.1 705.2 400.4 396.9 • As a result ... **Net Income increased** from IDR 396.9bio to IDR 400.4bio Cash position of IDR 7.8 trillion with 0 debt **EBITDA Net Income**

Slide 12 - 3 July 2020 Public Expose - Indocement

FINANCE

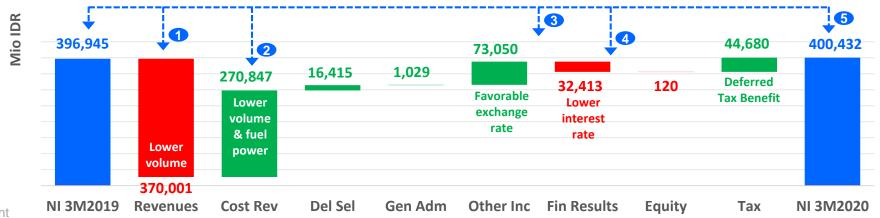


CONSOLIDATED STATEMENT OF COMPREHENSIVE INCOME



Q1 2020	Q1 2019	Varia		
IDR Bio	IDR Bio	IDR Bio	%	
3,994	4,538	-544	-12.0%	ĺ
3,972	4,495	-522	-11.6%	
21	43	-22	-50.3%	
3,362.8	3,732.8	-370.0	-9.9%	
-2,298.3	-2,569.1	270.8	-10.5%	
1,064.5	1,163.6	-99.2	-8.5%	
31.7%	31.2%			
-770.9	-788.4	17.4	-2.2%	
92.9	19.8	73.1	368.9%	
386.4	395.0	-8.7	-2.2%	
11.5%	10.6%			
721.1	705.2	15.9	2.3%	h
21.4%	18.9%			
67.7	100.1	-32.4	-32.4%	
4.2	4.3	-0.1	-2.8%	
458.2	499.4	-41.2	-8.2%	ĺ
400.4	396.9	3.5	0.9%	
402.4	396.7	5.7	1.4%	ĺ
	IDR Bio 3,994 3,972 21 3,362.8 -2,298.3 1,064.5 31.7% -770.9 92.9 386.4 11.5% 721.1 21.4% 67.7 4.2 458.2 400.4	IDR BioIDR Bio3,9944,5383,9724,49521433,362.83,732.8-2,298.3-2,569.11,064.51,163.631.7%31.2%-770.9-788.492.919.8386.4395.011.5%10.6%721.1705.221.4%18.9%67.7100.14.24.3458.2499.4400.4396.9	IDR BioIDR Bio3,9944,538-5443,9724,495-5222143-223,362.83,732.8-370.0-2,298.3-2,569.1270.81,064.51,163.6-99.231.7%31.2%770.9-788.417.492.919.873.1386.4395.0-8.711.5%10.6%-721.1705.215.921.4%18.9%-458.2499.4-41.2400.4396.93.5	IDR BioIDR BioIDR Bio%3,9944,538-544-12.0%3,9724,495-522-11.6%2143-22-50.3%3,362.83,732.8-370.0-9.9%-2,298.3-2,569.1270.8-10.5%1,064.51,163.6-99.2-8.5%31.7%31.2%770.9-788.417.4-2.2%92.919.873.1368.9%386.4395.0-8.7-2.2%11.5%10.6%721.1705.215.92.3%21.4%18.9%32.4%458.2499.4-41.2-8.2%400.4396.93.50.9%

- Sales Volume decreased by -12.0% with revenues decreased of -9.9% due to higher ASP/ton by +2.4%
- Cost of Revenues decreased by -10.5% driven by lower volume including:
 - Fuel & Power cost -15.2%:
 - Iower unit price of coal
 - higher usage of LCV coal
 - higher usage of alternative fuels
- Higher Other Operating was mainly due to favorable exchange rate during Q1 2020
- Lower Finance Income was due to lower interest rate
- Cost savings & price improvements contributed to the EBITDA improvement of 250bps from 18.9% to 21.4%

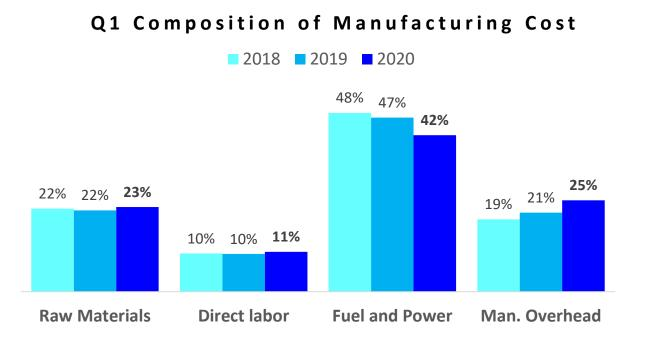


Slide 13 - 3 July 2020 Public Expose - Indocement SMARTER FASTER

FINANCE

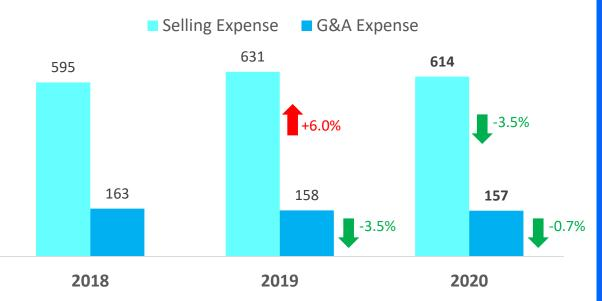
Operating Efficiencies & Cost Discipline





- Raw Materials & Direct Labor generally followed inflation & wage increase
- Low coal price and higher usage of low CV coal including higher alternative fuel reduced overall Fuel and Power cost
- Manufacturing Overhead increased due to repair & maintenance

Q1 Operating Expenses (bio IDR)

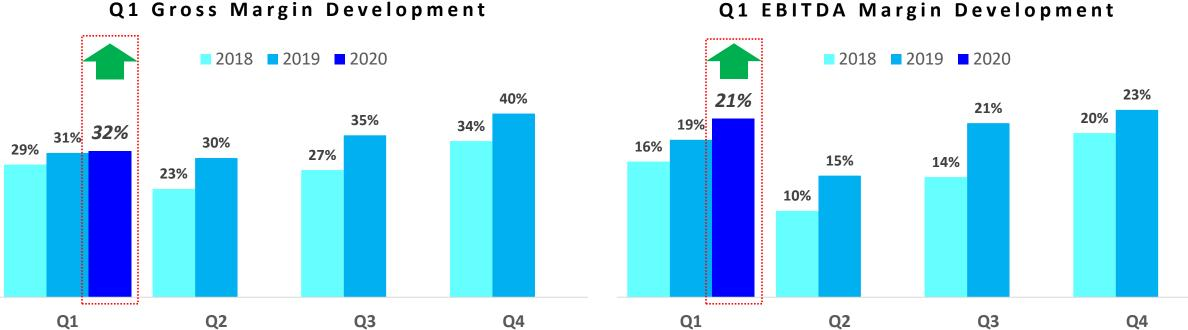


 Both expenses were lower generally due to lower sales volume of Q1 2020 vs. Q1 2019 FINANCE



Continue in Cost Leadership Maintaining Margin





Q1 Gross Margin Development

Continuing competitive environment, Management focus in taking respective initiatives early on during the year:

- **Operational Excellence program** •
- **Fixed cost reduction program** •
- Managing efficient kiln utilization ٠

Pricing discipline points to sustainable recovery period while continuing efforts on fixed cost efficiencies

Slide 15 - 3 July 2020 Public Expose - Indocement



FINANCE



Description	Mar 31, 2020	Dec 31, 2019	Variance		
Description	IDR Bio	IDR Bio	Bio IDR	%	
Current Assets	12,649.4	12,829.5	-180.1	-1.4%	
Non-Current Assets	14,732.2	14,878.3	-146.1	-1.0%	
Current Liabilities	3,202.9	3,873.5	-670.6	-17.3%	
Non-Current Liabilities	696.0	754.0	-58.0	-7.7%	
Equity	23,482.7	23,080.3	402.4	1.7%	
Total Assets = Total Liabilities + Equity	27,381.6	27,707.7	-326.1	-1.2%	

- Cash and cash equivalents of IDR 7.8trn as of March 2020
- Capex update spending for 2020: IDR ~1.1trn
- Dividend Payment history:

In Bio IDR	2012	2013	2014	2015	2016	2017	2018	2019
Net Income	4,763	5,012	5,293	4,357	3,870	1,860	1,146	1,835
Dividend *	1,657	3,313	4,970	1,528	3,420	2,577	2,025	TBD
% of Dividend Payout	34.8%	66.1%	93.9%	35.1%	88.4%	138.6%	176.7%	TBD
% of Dividend Yield**	2.0%	4.5%	5.4%	1.9%	6.0%	3.2%	3.0%	TBD

* To be distributed in the following year

** End of prior year stock price










INDOCEMENT MASTER PLAN

for Reducing Dust Emission

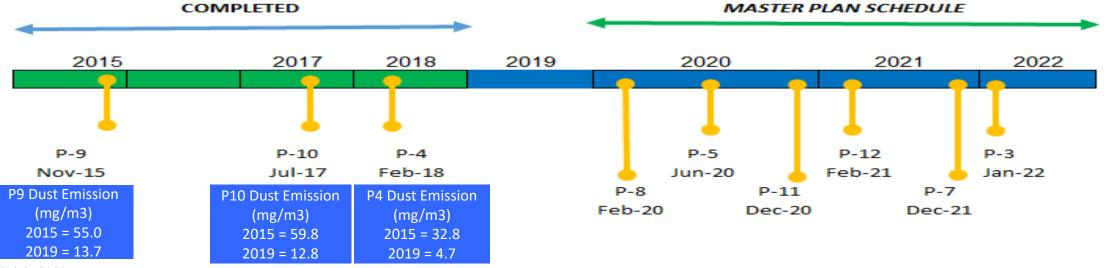




SUSTAINABILITY PROJECTS

- Environmental requirements becomes more stringent and authorities compliance focus increases
- New regulation require continues emission monitoring and mandatory online reporting by end 2020
- Majority of Indocement's main process filters are electrostatic precipitators (ESP) which, compared with today's industrial standards, is an older technology with higher particle emissions

Master plan reducing dust emission by converting ESP to Fabric Bag house filters



Slide 18 - 3 July 2020 Public Expose - Indocement



NEW AGGREGATES QUARRY - PAMOYANAN PROJECT





- Ready for Commercial production by July 2020
- Production target is 100k ton/month of Aggregates product for the first year
- Annual production capacity of 2.5mio ton/year
- Ready to supply High Speed Railway, Jakarta-Cikampek Southern Part, Harbour Toll Road, etc







Tiga Roda Brand Marketing Campaign



Introduced the new branded feature of Semen Tiga Roda ... and updated our tagline



SELAMANYA KOKOH TERPERCAYA

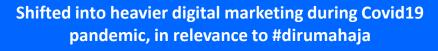
- Aim to further strengthen Semen Tiga Roda brand equity as a leader in Indonesia's cement industry through content and media ٠ activities relevant to our target market
- Featuring our expertise and 45 years of experience in producing excellent quality cement products with best raw materials processed in a highly-integrated technology and a environmental-friendly environment, ensuring Semen Tiga Roda composition formula is consistently excellent; resulting in a cement brand that is long lasting, strong, and trusted by Indonesian customers



https://www.youtube.com/watch?v=e2w9ZB1Y-VE

- New radio jingle in 7 cities
- Updated cement bag design & POS materials





#Apresiasi Rumah: netizens expressing positive words to their house as a best place to be safe from Covid 19 pandemic.

Web Series

https://www.instagram.com/p/B TtJ2fg7IH/?igshid=luvbpblzbxrl

#Masternyadirumahaja: netizens sharing their mastery during @home in a short video, and we convert 610 submitted video into donations to masons alumni of SETARA. https://www.instagram.com/p/CAhfxj2g7Ky/?igshid=1wanmcq45opzl





Achievements

- Highest Digital Organic Engagement **56.2%** for cement brand during 2020
- Significant growth in socmed follower:
 - **11%** growth from Dec 2019
 - **39%** growth from Dec 2019





NEW INSTANT CEMENT PRODUCT: GREY MORTAR



Project Rationale:

- Huge demand of instant cement is anticipated with lack of good & reliable quality supply
- Better performance than traditional mixing.
- High Quality materials available at plant
- TR 10 Mortar Serbaguna (multi purpose), TR 15 Thinbed, and TR 20 (Plester Plus) in addition to our current White Mortar product HC TR 30

Slide 21 - 3 July 2020 Public Expose - Indocement



- TIGA RODA Grey Mortar (Instant Cement Mix) will be released in July 2020
- Target Production Capacity: 180k ton/year
- Target Market: Jabodetabek & other West Java region
- Source of Raw Materials: Internal Sourcing from Citeureup Quarry & Plant including Limestone sand (CaCO3)



NEW LT BULK CEMENT SUPPLY

Konawe Project (South East Sulawesi)





Relocation Floating Terminal to KONAWE:

- To supply for Nickel & Stainless Steel project in Konawe, South East Sulawesi, by using our Floating Terminal Quantum 1
- Volume: 20 30k tpm
- Project Period of 2 years with upfront payment on every shipment
- Currently there are 4 batching plants
- Jetty provided by project owner

Slide 22 - 3 July 2020 Public Expose - Indocement





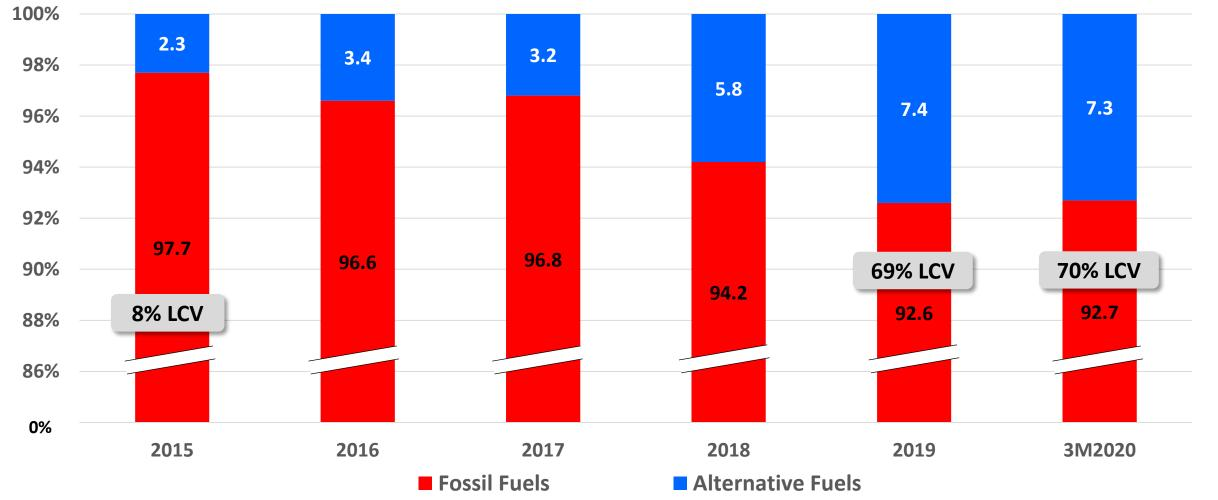
Month	Output (ton)				
March	4,445				
April	9,589				
May	13,953				
June	18,078				
TOTAL	46,064				



Cost Efficiency Measure

Increasing Usage of Alternative Fuel





Continuous efforts on reducing coal as primary source of energy

Slide 23 - 3 July 2020 Public Expose - Indocement







Slide 24 - 3 July 2020 Public Expose - Indocement



OUTLOOK

CEMENT MARKET OUTLOOK



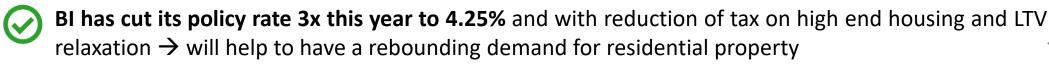


Full Year Demand growth is expected to be -5 to -10% in 2020 (NB: Growth YTD May 2020: -8.2%)



Price is expected to stay flat, except probably some slight price adjustment needed in East Java region after Hongshi starts to sell bag cement in Q3 2020

Production cost will remain low following to lower Coal Purchase Index, except risk of stronger USD against IDR







Delay implementation of ODOL Policy (Over Dimension & Over Loading) in 2023 is a good news for **Cement industry** \rightarrow keep logistic cost under control!

With over supply condition continues of +40mio ton and additional of 2 new players this year, Hongshi in East Java and Semen Grobogan in Central Java, market competitions in those areas are expected to escalate perhaps towards end of Q3 2020.











EMET

Financial Update Q1 2020



Investment Strategy







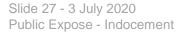


THANK YOU!

The information contained in this material presentation strictly confidential and legally privileged. It is intended to be received only by the named addressee. If you are not the named addressee, any use, disclosure, copying or distribution of this letter or any of the information contained in it is prohibited. Please let us know immediately by telephone (+62 21 8752812 ext. 1117 or +62 21 87941771) if you have received this communication in error.

www.tokotigaroda.com





Important Notice



Disclaimer

This presentation contains general information which provided without any representations or warranties, express or implied and does not constitute or form part of, and is not made in connection with, any offer for sale or subscription of or solicitation, recommendation, or invitation of any offer to buy or subscribe for any securities nor shall it or any part of it form the basis of or be relied on in connection with any contract, commitment, or investment decision whatsoever.

Terms of Use

Slides prepared in this presentation are strictly confidential and have been prepared as a support for verbal discussions only. The information contained in this presentation is being presented to you solely for your information and may not be reproduced or redistributed to any other person, in whole or in part. You acknowledge that, because of the limited nature of communication through our presentation features, any assistance you may receive using any such features is likely to be incomplete and may even be misleading.

Forward-Looking Statements

This presentation includes forward-looking statements, which are based on the expectation or forecast about future events, formed by Indocement after reviewing existing data and research. Such statements involve known and unknown risks including factors such as: (i)Global macroeconomic and geopolitical situations; (ii) Indonesia macroeconomic and geopolitical situation; (iii) Competition from incumbents and new players; (iii) Changes in laws, regulation, taxation, or accounting standards or practices; (iv) Acquisitions, divestitures, and various business opportunities that we may pursue; (v)Force majeure; (vi)Labor unrest or other similar situations; (vii)Outcome of pending or threatened litigation

Indocement does not give assurance that such outcome will be attained. If you have any specific questions about any legal, financial or tax matter, you should consult your lawyer/financial/tax Consultant or other professional legal services provider.

For further information please contact PT Indocement Tunggal Prakarsa Tbk. Wisma Indocemen, 8th Floor Jl. Jend. Sudirman Kav 70 - 71 Jakarta 12910, Indonesia Phone : +62 21 2512121 e-mail: investor.relations@indocement.co.id.

©2020, PT Indocement Tunggal Prakarsa Tbk. All rights reserved.

Slide 28 - 3 July 2020 Public Expose - Indocement